

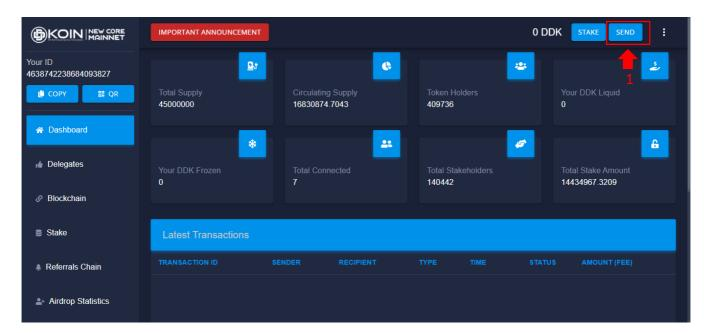
STEP ON HOW TO SELL DDK IN HOTBIT EXCHANGE

by DDKoin Support

You can sell your DDK at Hotbit account by following these steps:

1. How to Send DDK to Hotbit Account

Step 1: Go to DDK mainnet dashboard and click "SEND".

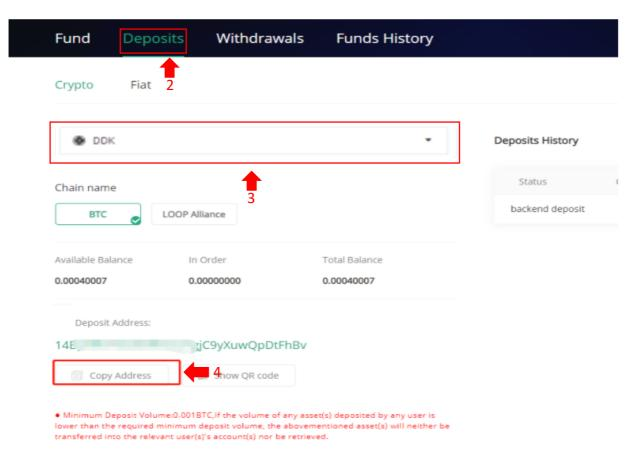




Step 2 : Copy your Hotbit address. To access your Hotbit address, log in your Hotbit account and click on "Deposit".

Step 3: Search for DDK.

Step 4 : Copy your deposit address.





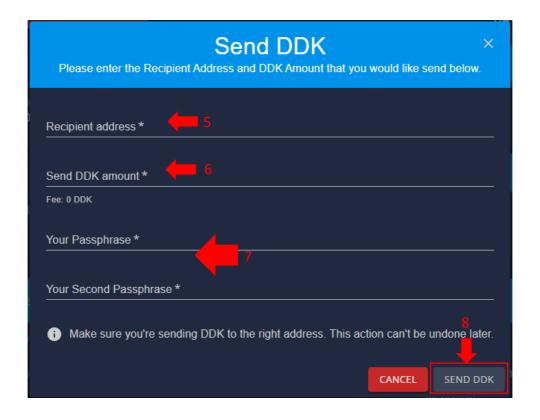
Step 5: Enter your Hotbit address that you have copied.

Please **double check on the address** to ensure you put the correct address. Please note that this action cannot be undone once you click "SEND DDK". Hence, make sure the address of the recipient is correct. DDK management will not be able to trace your DDK if it was sent to the wrong address.

Step 6: Insert the amount of DDK that you want to send out.

Step 7: Enter your 1s/2nd passphrases.

Step 8 : Click on the "SEND DDK" button to complete the sending process.



Note:

 Please make sure your DDK is enough as the fees for sending DDK is 0.01% from the send amount.



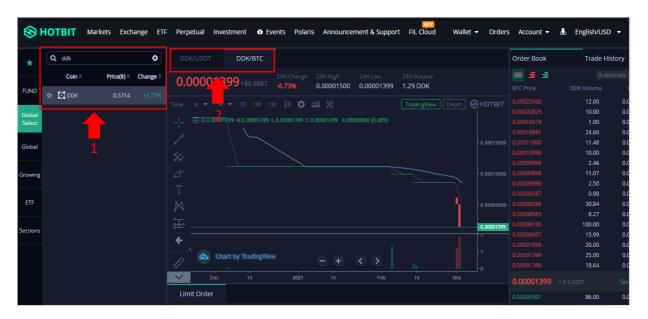
2.How to Sell DDK in Hotbit Exchange.

Please login to your Hotbit Exchange account.

Once your account has been funded by DDK, go to the "EXCHANGE" page.

Step 1 : Type in DDK in the search box and click on DDK.

Step 2 : Select your pair either DDK/USDT or DDK/BTC.

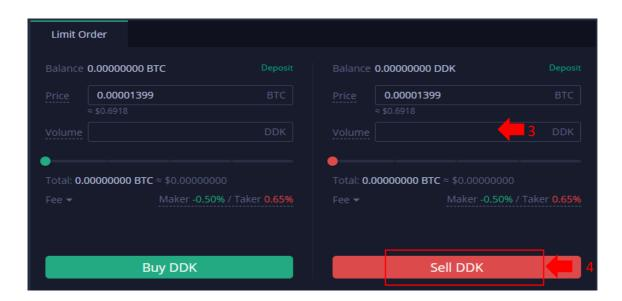




Scroll down to the Limit Order.

Step 3: Enter the amount DDK you want to sell.

Step 4 : Click on "Sell DDK" to proceed.



Your token will be funded automatically into your account when someone is buying DDK.