

#### STEP ON HOW TO BUY DDK

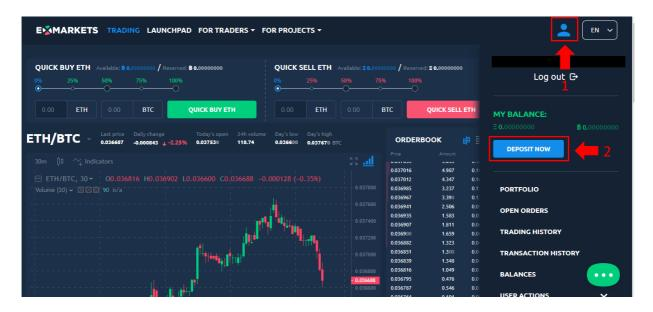
# by DDKoin Support

You need go to ExMarkets page: <a href="https://exmarkets.com/home">https://exmarkets.com/home</a> and create your own account.

Before you want to purchase DDKoin on the Exmarket Exchange, you need to ensure that you have added some funds in your ExMarkets account either in BTC/ETH/USDT to be able purchase and trade the DDKoin.

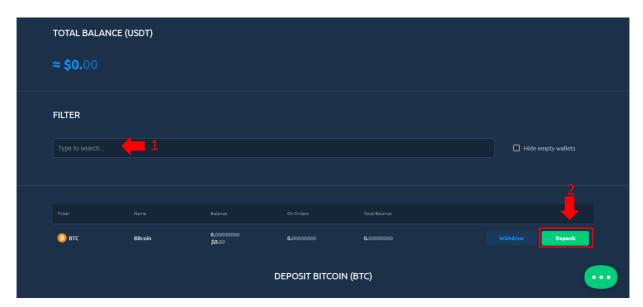
## 1. How to Deposit BTC/ETH/USDT in ExMarket Exchange.

After logging in to your account, click on profile button and select "DEPOSIT NOW".

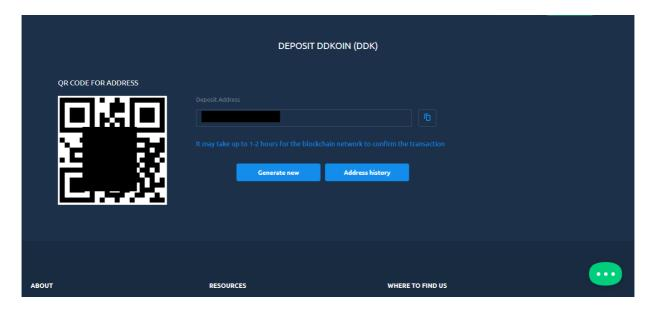




Then search for BTC/ETH/USDT and click "DEPOSIT".



The system will generate a special address for you to deposit your BTC/ETH/USDT into your ExMarkets account.



#### Note:

• It may take up to 1 to 2 hours for the blockchain to confirm the transaction.

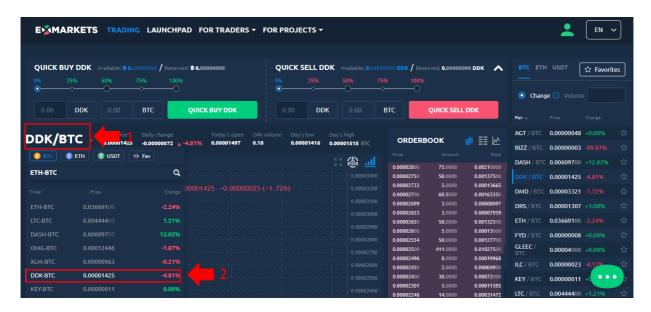


### 2. How to buy DDK using BTC/ETH/USDT

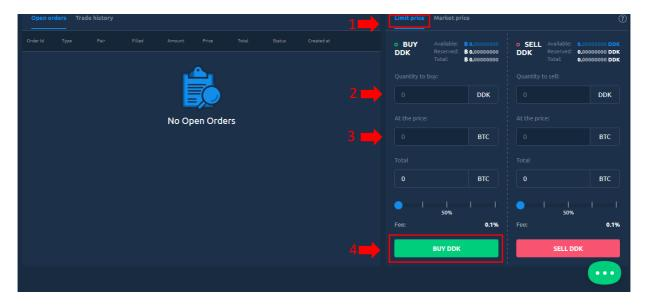
Once your account has been funded by BRC/ETH/USDT, go to the "TRADING" page, and select a trading pair.

Step 1: Choose your pair either DDK/BTC or DDK/ETH or DDK/USDT.

Step 2: Check the last price for the pair.



- Step 1: Scroll down to the Limit Price Option
- Step 2: Enter the amount of DDK you want to buy.
- Step 3: Insert "At the price" section by copy and paste the last price at the top of Trading page.
- Step 4: Click on "BUY NOW" button.



Your order will be placed and when someone is selling the DDK, you will get the DDK in your account automatically.



If you don't want to wait and want to have your DDK quickly, you may also buy it through the **Quick Buy DDK** section.

- Step 1: Put the DDK amount that you want to buy.
- Step 2: It will show the amount BTC/ETH/USDT you need to pay for the DDK you want to buy.
- Step 3: Click on the "Quick Buy DDK" button then the order will immediately take place.

Through quick buy you don't need to wait for others to sell the DDK, you can immediately buy it. But there is a difference in the price range.

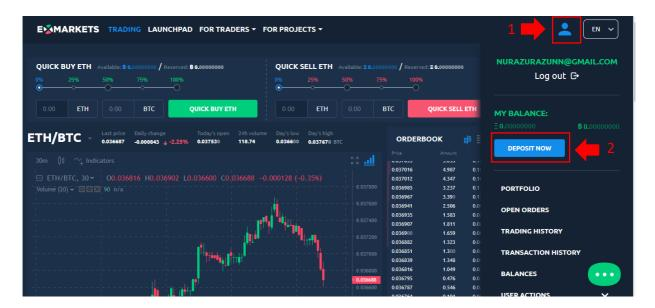


#### 3. Withdraw DDK into Mainnet account.

Once you have your DDK in your ExMarkets account, you can withdraw it to DDK Mainnet wallet.

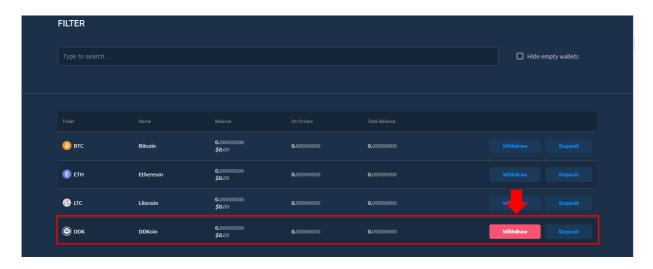
Users can keep their DDK in the mainnet wallet as storage or staked the DDK to gain staking rewards.

- Step 1: Go to profile button.
- Step 2: Click on "DEPOSIT NOW".





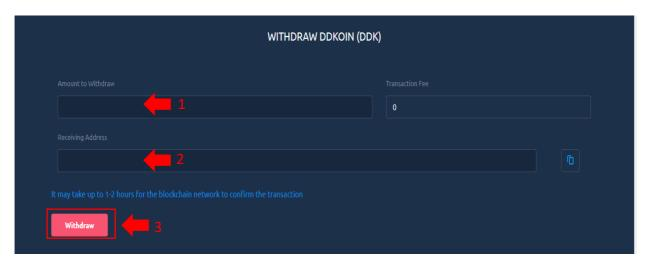
Select DDK and click on 'Withdraw'.



- Step 1: Enter the DDK amount that you want to withdraw.
- Step 2: Enter your DDK mainnet wallet address.

You can copy your DDK wallet address on left top of your DDK mainnet wallet account.

Step 3: Please double check your details before you proceed to withdraw.



#### Note:

- Please make sure you have enough DDK as fee are applied on every withdrawal.
- It may take up to 1 to 2 hours for the blockchain network to confirm the transaction.